ZANEEN_®

SIGN DIVA DANCER SUSPENSION

A30876-

base number	LED Dimming	Color Temperature		Finishes (Triangle)		Diffuser	_
-------------	----------------	----------------------	--	------------------------	--	----------	---

1. To build a product code in our configurator select the specify button on the base model # product page

2. To build a manual product code on this datasheet choose from the options listed below in blue font and add the suffix to the base model #

GENERAL

GENERAL
Series: Sign Diva Dancer
Subseries: Sign Diva Dancer
Brand: Prolicht
Division: Architectural
Mounting Type: Suspension
Mounting Location: Ceiling
Subcategory: Pendant
PHYSICAL
Shape: Round
Diameter (mm): 1100
Diameter (in): 43 ⁵ / ₁₆
Height (mm): 870
Height (in): $34\frac{1}{4}$
Light Distribution: Adjustable / Direct
Weight (kg): 15.8
Weight (lbs): 34.76
Diffuser: PMMA - Opal / Micro-Prism / Sparkling Secret / Vintage
Industrial
Fixture Finish: SSR / BKV / CWI / CRY / HAB / LAG / UFT / ITA / RUA / RUR
MIC / FTG / MYG / TWT / LOD / PUS / FRO / FUP / KIA / POP / BLS / SPG / MEY / GOH / GUM / CHC / COM / ABZ / JAG / OBR / MOS / ROR
Fixture Material: Extruded Aluminum / Steel
ELECTRICAL
Lamp Type: LED (Zhaga Standard)
Input Wattage (W): 169.4
Total Output Wattage (W): 135
Dimming: Tri-Mode (Non-Dimming and Phase Dimming (120Vac only)
and 0-10V Dimming)
Driver Included: Yes
Driver Location: Integrated
Driver Type: Constant Current - Universal
Driver Class: Class 2
Input Voltage (V): 120 - 277
Constant Current (MA): 600
LED
Color Temperature (°K): 3000 / 3500 / 4000

Color remperature (K): 5000 / 5500 / 4000	
Max. Delivered Lumen (lm): 19520 / 19933 / 20340	
CRI: >90 CRI	
Lamp Life (hrs): 50000	

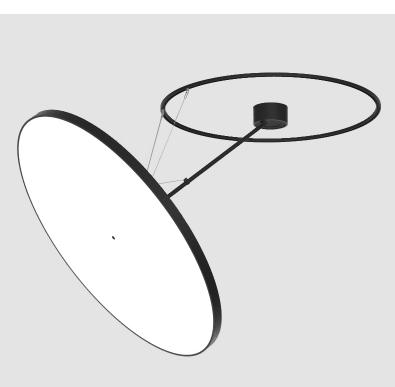
OPTICAL

Adjustability: Rotational Canopy 170°; Tilting Canopy ±50°; Tilting Head ±90°

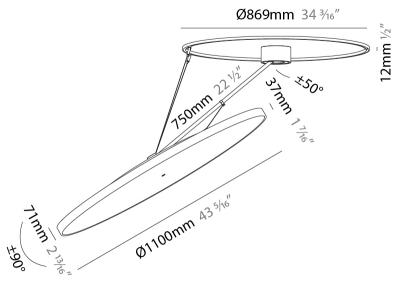
RATINGS AND CERTIFICATIONS

Certified By: Certified for North American Standards IP rating: IP20

PROJECT			
ТҮРЕ			
SPECIFIER			
QUANTITY			
DATE			



0° / 170° <





Zaneen Group Inc. © 2024. T 1800-388-3382. F 416-247-9319. www.zaneen.com

Available for International specifications by adding 'INT' at the end of the existing Model #. For assistance on 'custom' specifications, contact zteam@zaneen.com.

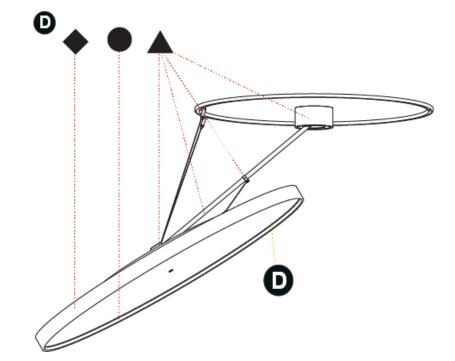
In a constant effort to supply the best product, we reserve the right to change specifications or materials without notice. The most recent specification sheets are found at zaneen.com

June 21, 2024, 7:20 am

SIGN DIVA DANCER SUSPENSION

A30876-

PROJECT			
TYPE			
SPECIFIER			
QUANTITY			
DATE			





ZANEEN_®

SIGN DIVA DANCER SUSPENSION

A30877-

Finishes Color Finishes Finishes Diffuser base number LED Dimming Temperature (Diamond) (Triangle) (Circle)

1. To build a product code in our configurator select the specify button on the base model # product page

2. To build a manual product code on this datasheet choose from the

options listed below in blue font and add the suffix to the base model #

GENERAL

Series: Sign Diva Dancer
Subseries: Sign Diva Dancer
Brand: Prolicht
Division: Architectural
Mounting Type: Suspension
Mounting Location: Ceiling
Subcategory: Pendant
PHYSICAL
Shape: Round
Diameter (mm): 1100
Diameter (in): 43 $\frac{5}{16}$
Height (mm): 1620
Height (in): 63 ³ / ₄
Light Distribution: Adjustable / Direct
Weight (kg): 16
Weight (lbs): 35.2
Diffuser: PMMA - Opal / Micro-Prism / Sparkling Secret / Vintage Industrial
Fixture Finish: SSR / BKV / CWI / CRY / HAB / LAG / UFT / ITA / RUA / RUR / MIC / FTG / MYG / TWT / LOD / PUS / FRO / FUP / KIA / POP / BLS / SPG / MEY / GOH / GUM / CHC / COM / ABZ / JAG / OBR / MOS / ROR
Fixture Material: Extruded Aluminum / Steel
ELECTRICAL
Lamp Type: LED (Zhaga Standard)
Input Wattage (W): 169.4
Total Output Wattage (W): 135
Dimming: Tri-Mode (Non-Dimming and Phase Dimming (120Vac only) and 0-10V Dimming)
Driver Included: Yes
Driver Location: Integrated
Driver Type: Constant Current - Universal
Driver Class: Class 2

Briver Type, constant carrent	oniversu
Driver Class: Class 2	
Input Voltage (V): 120 - 277	
Constant Current (MA): 600	
LED	

LED

Color Temperature	(°K): 3000	/ 3500 / 4000	
			_

Max. Deliver	ed Lumen (lm): 19520 / 19933 / 20340
CRI: >90 CRI	
Lamp Life (h	ırs): 50000

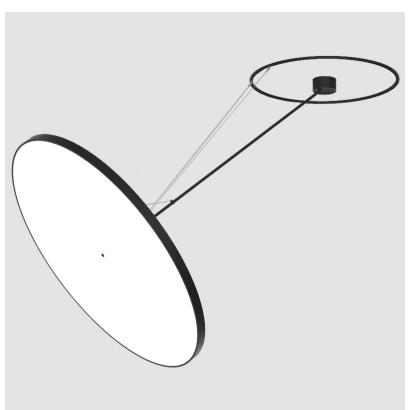
OPTICAL

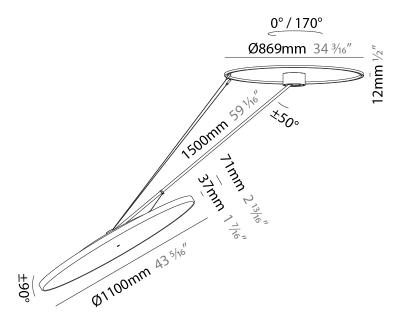
Adjustability: Rotational Canopy 170°; Tilting Canopy ±50°; Tilting Head ±90°

RATINGS AND CERTIFICATIONS

Certified By: Certified for North American Standards	
IP rating: IP20	

PROJECT			
TYPE			
SPECIFIER			
QUANTITY			
DATE			







Zaneen Group Inc. © 2024. T 1800-388-3382. F 416-247-9319. www.zaneen.com

Available for International specifications by adding 'INT' at the end of the existing Model #. For assistance on 'custom' specifications, contact zteam@zaneen.com.

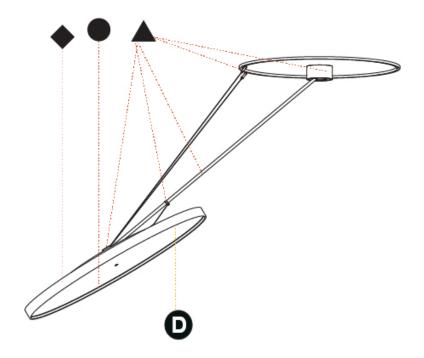
In a constant effort to supply the best product, we reserve the right to change specifications or materials without notice. The most recent specification sheets are found at zaneen.com

Page 3/10

SIGN DIVA DANCER SUSPENSION

A30877-

PROJECT			
TYPE			
SPECIFIER			
QUANTITY			
DATE			



ZANEEN_®

SIGN DIVA DANCER KORONA SUSPENSION

A30883	-		-	-	-	-	
base number	LED Dimming	Color Temperature	Finishes (Diamond)	Finishes (Triangle)	Finishes (Circle)	Diffuser	-
the base mo 2. To build a	del # produc manual pro	e in our configu t page duct code on ti lue font and ac	his datashee	et choose fro	m the		
GENERAL							
Series: Sign I							
Subseries: Si	0	icer Korona					
Brand: Prolic							
Division: Arc							
Mounting Ty							
Mounting Lo		ng					
Subcategory	: Pendant						
PHYSICAL							
Shape: Roun	d						
Diameter (m	m): 1100						
Diameter (in): 43 1/16						
Height (mm)	: 870						
Height (in): 3	4 ¹ / ₄						
Light Distrib	ution: Adjus	table / Direct					
Weight (kg):	16.1						
Weight (lbs):	35.42						
Diffuser: PMI	MA - Opal / M	/licro-Prism / S	parkling Se	cret / Vintag	ge		

Diffuser: ing Secret / Vintage Industrial

Fixture Finish: SSR / BKV / CWI / CRY / HAB / LAG / UFT / ITA / RUA / RUR / MIC / FTG / MYG / TWT / LOD / PUS / FRO / FUP / KIA / POP / BLS / SPG / MEY / GOH / GUM / CHC / COM / ABZ / JAG / OBR / MOS / ROR Fixture Material: Extruded Alu

Fixture Material: Extruded Aluminum / Steel	

ELECTRICAL

Lamp Type: LED (Zhaga Standard)	
Input Wattage (W): 169.4	
Total Output Wattage (W): 135	
Dimming: Tri-Mode (Non-Dimming and Phase Dimming (120Vac on and 0-10V Dimming)	ly)
Driver Included: Yes	
Driver Location: Integrated	
Driver Type: Constant Current - Universal	
Driver Class: Class 2	
Input Voltage (V): 120 - 277	
Constant Current (MA): 350	

LED

Color Temperature (°K): 2700 / 3000 / 4000
--

Max. Delivered Lumen (lm): 19520 / 19933 / 20340	
CRI: >90 CRI	
Lamp Life (hrs): 50000	

OPTICAL

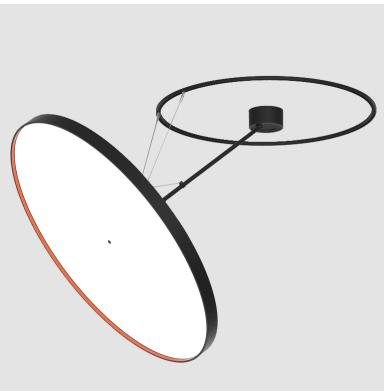
Adjustability: Rotational Canopy 170°; Tilting Canopy ±50°; Tilting Head ±90°

RATINGS AND CERTIFICATIONS

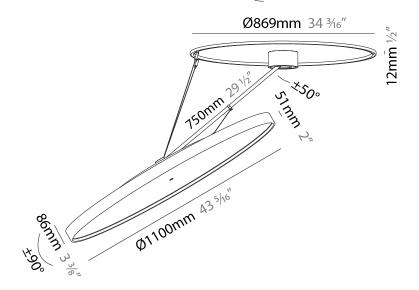
Certified By: Certified for North American Standards IP rating: IP20

PROJECT

TROJECT			
TYPE			
SPECIFIER			
QUANTITY			
DATE			



_____0° / 170°





Zaneen Group Inc. © 2024. T 1800-388-3382. F 416-247-9319. www.zaneen.com

Available for International specifications by adding 'INT' at the end of the existing Model #. For assistance on 'custom' specifications, contact zteam@zaneen.com.

In a constant effort to supply the best product, we reserve the right to change specifications or materials without notice. The most recent specification sheets are found at zaneen.com

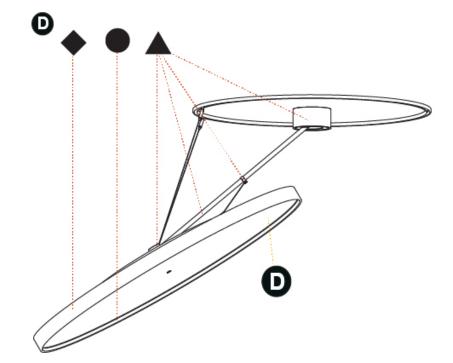
Page 5/10

SIGN DIVA DANCER KORONA SUSPENSION

A30883-

PROJECT

FROJECT			
TYPE			
SPECIFIER			
QUANTITY			
DATE			



Zaneen Group Inc. © 2024, T 1800-388-3382, F 416-247-9319, www.zaneen.com

Dimming

Color

A30884-

base number LED

SIGN DIVA DANCER KORONA SUSPENSION

Finishes

Temperature (Diamond) (Triangle)

Finishes

Finishes

(Circle)

Diffuser

1. To build a product code in our configurator select the specify button on the base model # product page 2. To build a manual product code on this datasheet choose from the options listed below in blue font and add the suffix to the base model # GENERAL Series: Sign Diva Dancer Subseries: Sign Diva Dancer Korona Brand: Prolicht Division: Architectural Mounting Type: Suspension Mounting Location: Ceiling Subcategory: Pendant PHYSICAL Shape: Round Diameter (mn): 1100 Diameter (in): 43 ½ Height (in): 63 ½ Light Distribution: Adjustable / Direct Weight (lg): 15.5 Weight (lg): 24.1 Diffuser: PMMA - Opal / Micro-Prism / Sparkling Secret / Vintage Industrial Fixture Finish: SSR JBKV / CWI / CRY / HAB / LAG / UFT / ITA / RUA / RUR / MIC / FTG / WNG / TWT / LOO / PUS / FRO / FUP / KIA / POP / BLS / SPG / MEY / GOH / GUM / CHC / COM / ABZ / JAG / OBR / MOS / ROR Fixture Material: Extruded Aluminum / Steel ELECTICAL Lamp Type: LED (Zhaga Standard) Input Wattage (W): 135 Dimming: Tri-Mode (Non-Dimming and Phase Dimming (120Vac only) and 0-10V Dimming) Priver Includei: Yes Driver Location: Integrated Driver Class: Class 2 Input Voltage (V): 120 - 277 Constant Current (MA): 600	Dimining remperature (Diamond) (mangle) (Circle)	
Series: Sign Diva Dancer Subseries: Sign Diva Dancer Korona Brand: Prolicht Division: Architectural Mounting Type: Suspension Mounting Location: Ceiling Subcategory: Pendant PHYSICAL Shape: Round Diameter (mn): 1100 Diameter (mn): 1100 Diameter (mn): 1620 Height (in): 63 ³ / ₄ Light Distribution: Adjustable / Direct Weight (kg): 15.5 Weight (kg): 15.5 Weight (lbs): 34.1 Diffuser: PMMA - Opal / Micro-Prism / Sparkling Secret / Vintage Industrial Fixture Finish: SSR / BKV / CWI / CRY / HAB / LAG / UFT / ITA / RUA / RUR / MIC / FTG / MYG / TWT / LOD / PUS / FRO / FUP / KIA / POP / BLS / SPG / MEY / GOH / GUM / CHC / COM / ABZ / JAG / OBR / MOS / ROR Fixture Material: Extruded Aluminum / Steel ELECTRICAL Lamp Type: LED (Zhaga Standard) Input Wattage (W): 169.4 Total Output Wattage (W): 135 Dimming: Tri-Mode (Non-Dimming and Phase Dimming (120Vac only) and 0-10V Dimming) Driver Included: Yes Driver Location: Integrated Driver Class: Class 2 Input Voltage (V): 120 - 277 Constant Current (MA): 600	the base model # product page 2. To build a manual product code on this datasheet choose from the	
Subseries: Sign Diva Dancer Korona Brand: Prolicht Division: Architectural Mounting Type: Suspension Mounting Location: Ceiling Subcategory: Pendant PHYSICAL Shape: Round Diameter (mn): 1100 Diameter (mn): 1100 Diameter (mn): 1620 Height (mn): 1620 Height (in): 63 $\frac{3}{4}_{4}$ Light Distribution: Adjustable / Direct Weight (kg): 15.5 Weight (kg): 34.1 Diffuser: PMMA - Opal / Micro-Prism / Sparkling Secret / Vintage Industrial Fixture Finish: SSR / BKV / CWI / CRY / HAB / LAG / UFT / ITA / RUA / RUR / MIC / FTG / MYG / TWT / LOD / PUS / FRO / FUP / KIA / POP / BLS / SPG / MEY / GOH / GUM / CHC / COM / ABZ / JAG / OBR / MOS / ROR Fixture Material: Extruded Aluminum / Steel ELECTRICAL Lamp Type: LED (Zhaga Standard) Input Wattage (W): 169.4 Total Output Wattage (W): 135 Dimming: Tri-Mode (Non-Dimming and Phase Dimming (120Vac only) and 0-10V Dimming) Driver Included: Yes Driver Location: Integrated Driver Class: Class 2 Input Voltage (V): 120 - 277 Constant Current (MA): 600	GENERAL	
Brand: Prolicht Division: Architectural Mounting Type: Suspension Mounting Location: Ceiling Subcategory: Pendant PHYSICAL Shape: Round Diameter (nm): 1100 Diameter (in): 43 ⁵ / ₁₆ Height (mm): 1620 Height (mi): 63 ³ / ₄ Light Distribution: Adjustable / Direct Weight (kg): 15.5 Weight (kg): 16.4 Fixture Finish: SSR / BKV / CWI / CRY / HAB / LAG / UFT / ITA / RUA / RUR / MIC / FTG / MYG / TWT / LOD / PUS / FRO / FUP / KIA / POP / BLS / SPG / MEY / GOH / GUM / CHC / COM / ABZ / JAG / OBR / MOS / ROR Fixture Material: Extruded Aluminum / Steel	Series: Sign Diva Dancer	
Division: Architectural Mounting Type: Suspension Mounting Location: Ceiling Subcategory: Pendant PHYSICAL Shape: Round Diameter (im): 43 $\frac{5}{16}$ Height (mm): 1100 Diameter (in): 43 $\frac{5}{16}$ Height (in): 63 $\frac{3}{4}$ Light Distribution: Adjustable / Direct Weight (lbs): 34.1 Diffuser: PMMA - Opal / Micro-Prism / Sparkling Secret / Vintage Industrial Fixture Finish: SSR / BKV / CWI / CRY / HAB / LAG / UFT / ITA / RUA / RUR / MIC / FTG / MYG / TWT / LOD / PUS / FRO / FUP / KIA / POP / BLS / SPG / MEY (GOH / GUM / CHC / COM / ABZ / JAG / OBR / MOS / ROR Fixture Material: Extruded Aluminum / Steel ELECTRICAL Lamp Type: LED (Zhaga Standard) Input Wattage (W): 135 Dimming: Tri-Mode (Non-Dimming and Phase Dimming (120Vac only) and 0-10V Dimming) Driver Included: Yes Driver Location: Integrated Driver Class: Class 2 Input Voltage (V): 120 - 277 Constant Current (MA): 600	Subseries: Sign Diva Dancer Korona	
Mounting Type: Suspension Mounting Location: Ceiling Subcategory: Pendant PHYSICAL Shape: Round Diameter (mm): 1100 Diameter (in): 43 $\frac{5}{16}$ Height (mm): 1620 Height (in): 63 $\frac{3}{4}$ Light Distribution: Adjustable / Direct Weight (kg): 15.5 Weight (kg): 15.5 Weight (lbs): 34.1 Diffuser: PMMA - Opal / Micro-Prism / Sparkling Secret / Vintage Industrial Fixture Finish: SSR / BKV / CWI / CRY / HAB / LAG / UFT / ITA / RUA / RUR / MIC / FTG / MYG / TWT / LOD / PUS / FRO / FUP / KIA / POP / BLS / SPG / MEY / GOH / GUM / CHC / COM / ABZ / JAG / OBR / MOS / ROR Fixture Finish: SSR / BKV / CWI / CRY / HAB / LAG / UFT / ITA / RUA / RUR / MIC / FTG / MYG / TWT / LOD / PUS / FRO / FUP / KIA / POP / BLS / SPG / MEY / GOH / GUM / CHC / COM / ABZ / JAG / OBR / MOS / ROR Fixture Material: Extruded Aluminum / Steel ELECTRICAL Lamp Type: LED (Zhaga Standard) Input Wattage (W): 135 Dimming: Tri-Mode (Non-Dimming and Phase Dimming (120Vac only) and 0-10V Dimming) Driver Included: Yes Driver Included: Yes Driver Class: Class 2 </td <td></td> <td></td>		
Mounting Location: Ceiling Subcategory: Pendant PHYSICAL Shape: Round Diameter (mn): 1100 Diameter (mn): 1100 Diameter (in): 43 $\frac{5}{16}$ Height (mm): 1620 Height (in): 63 $\frac{3}{4}$ Light Distribution: Adjustable / Direct Weight (kg): 15.5 Weight (lbs): 34.1 Diffuser: PMMA - Opal / Micro-Prism / Sparkling Secret / Vintage Industrial Fixture Finish: SSR / BKV / CWI / CRY / HAB / LAG / UFT / ITA / RUA / RUR / MIC / FTG / MYG / TWT / LOD / PUS / FRO / FUP / KIA / POP / BLS / SPG / MEY / GOH / GUM / CHC / COM / ABZ / JAG / OBR / MOS / ROR Fixture Material: Extruded Aluminum / Steel ELECTRICAL Lamp Type: LED (Zhaga Standard) Input Wattage (W): 169.4 Total Output Wattage (W): 135 Dimming: Tri-Mode (Non-Dimming and Phase Dimming (120Vac only) and 0-10V Dimming) Driver Included: Yes Driver Location: Integrated Driver Class: Class 2 Input Voltage (V): 120 - 277 Constant Current (MA): 600	Division: Architectural	
Subcategory: Pendant PHYSICAL Shape: Round Diameter (nm): 1100 Diameter (nm): 1100 Diameter (in): 43 ⁵ / ₁₆ Height (nm): 1620 Height (nm): 1620 Height (in): 63 ³ / ₄ Light Distribution: Adjustable / Direct Weight (kg): 15.5 Weight (kg): 15.5 Weight (kg): 34.1 Diffuser: PMMA - Opal / Micro-Prism / Sparkling Secret / Vintage Industrial Fixture Finish: SSR / BKV / CWI / CRY / HAB / LAG / UFT / ITA / RUA / RUR / MIC / FTG / MYG / TWT / LOD / PUS / FRO / FUP / KIA / POP / BLS / SPG / MEY / GOH / GUM / CHC / COM / ABZ / JAG / OBR / MOS / ROR Fixture Material: Extruded Aluminum / Steel ELECTRICAL Lamp Type: LED (Zhaga Standard) Input Wattage (W): 135 Dimming: Tri-Mode (Non-Dimming and Phase Dimming (120Vac only) and 0-10V Dimming) Driver Included: Yes Driver Location: Integrated Driver Type: Constant Current - Universal Driver Class: Class 2 Input Voltage (V): 120 - 277 Constant Current (MA): 600		
PHYSICAL Shape: Round Diameter (mm): 1100 Diameter (in): 43 $\frac{5}{1_{16}}$ Height (mm): 1620 Height (mm): 1630 Light Distribution: Adjustable / Direct Weight (kg): 15.5 Weight (kg): 34.1 Diffuser: PMMA - Opal / Micro-Prism / Sparkling Secret / Vintage Industrial Fixture Finish: SSR / BKV / CWI / CRY / HAB / LAG / UFT / ITA / RUA / RUR / MIC / FTG / MYG / TWT / LOD / PUS / FRO / FUP / KIA / POP / BLS / SPG / MEY / GOH / GUM / CHC / COM / ABZ / JAG / OBR / MOS / ROR Fixture Material: Extruded Aluminum / Steel ELECTRICAL Lamp Type: LED (Zhaga Standard) Input Wattage (W): 169.4 Total Output Wattage (W): 135 Dimming: Tri-Mode (Non-Dimming and Phase Dimming (120Vac only) and 0-10V Dimming) Driver Included: Yes Driver Included: Yes Driver Type: Constant Current - Universal Driver Class: Class 2 Input Voltage (V): 120 - 277 Constant Current (MA): 600		1
Shape: Round Diameter (mm): 1100 Diameter (in): 43 ¹ ⁄ ₁₆ Height (mm): 1620 Height (in): 63 ¹ ⁄ ₄ Light Distribution: Adjustable / Direct Weight (kg): 15.5 Weight (kg): 15.5 Weight (kg): 34.1 Diffuser: PMMA - Opal / Micro-Prism / Sparkling Secret / Vintage Industrial Fixture Finish: SSR / BKV / CWI / CRY / HAB / LAG / UFT / ITA / RUA / RUR / MIC / FTG / MYG / TWT / LOD / PUS / FRO / FUP / KIA / POP / BLS / SPG / MEY / GOH / GUM / CHC / COM / ABZ / JAG / OBR / MOS / ROR Fixture Material: Extruded Aluminum / Steel ELECTRICAL Lamp Type: LED (Zhaga Standard) Input Wattage (W): 169.4 Total Output Wattage (W): 135 Dimming: Tri-Mode (Non-Dimming and Phase Dimming (120Vac only) and 0-10V Dimming) Driver Included: Yes Driver Location: Integrated Driver Type: Constant Current - Universal Driver Class: Class 2 Input Voltage (V): 120 - 277 Constant Current (MA): 600	Subcategory: Pendant	
Diameter (mm): 1100 Diameter (in): 43 $\frac{1}{1_6}$ Height (mm): 1620 Height (in): 63 $\frac{3}{4}$ Light Distribution: Adjustable / Direct Weight (kg): 15.5 Weight (kg): 34.1 Diffuser: PMMA - Opal / Micro-Prism / Sparkling Secret / Vintage Industrial Fixture Finish: SSR / BKV / CWI / CRY / HAB / LAG / UFT / ITA / RUA / RUR / MIC / FTG / MYG / TWT / LOD / PUS / FRO / FUP / KIA / POP / BLS / SPG / MEY / GOH / GUM / CHC / COM / ABZ / JAG / OBR / MOS / ROR Fixture Material: Extruded Aluminum / Steel ELECTRICAL Lamp Type: LED (Zhaga Standard) Input Wattage (W): 169.4 Total Output Wattage (W): 135 Dimming: Tri-Mode (Non-Dimming and Phase Dimming (120Vac only) and 0-10V Dimming) Driver Included: Yes Driver Location: Integrated Driver Type: Constant Current - Universal Driver Class: Class 2 Input Voltage (V): 120 - 277 Constant Current (MA): 600	PHYSICAL	
Diameter (in): 43 $\frac{5}{4_{16}}$ Height (mm): 1620 Height (in): 63 $\frac{3}{4}$ Light Distribution: Adjustable / Direct Weight (kg): 15.5 Weight (kg): 15.5 Weight (kg): 34.1 Diffuser: PMMA - Opal / Micro-Prism / Sparkling Secret / Vintage Industrial Fixture Finish: SSR / BKV / CWI / CRY / HAB / LAG / UFT / ITA / RUA / RUR / MIC / FTG / MYG / TWT / LOD / PUS / FRO / FUP / KIA / POP / BLS / SPG / MEY / GOH / GUM / CHC / COM / ABZ / JAG / OBR / MOS / ROR Fixture Material: Extruded Aluminum / Steel ELECTRICAL Lamp Type: LED (Zhaga Standard) Input Wattage (W): 169.4 Total Output Wattage (W): 135 Dimming: Tri-Mode (Non-Dimming and Phase Dimming (120Vac only) and 0-10V Dimming) Driver Included: Yes Driver Class: Class 2 Input Voltage (V): 120 - 277 Constant Current (MA): 600	Shape: Round	
Height (mm): 1620 Height (in): 63 ³ / ₄ Light Distribution: Adjustable / Direct Weight (kg): 15.5 Weight (kg): 15.5 Weight (lbs): 34.1 Diffuser: PMMA - Opal / Micro-Prism / Sparkling Secret / Vintage Industrial Fixture Finish: SSR / BKV / CWI / CRY / HAB / LAG / UFT / ITA / RUA / RUR / MIC / FTG / MYG / TWT / LOD / PUS / FRO / FUP / KIA / POP / BLS / SPG / MEY / GOH / GUM / CHC / COM / ABZ / JAG / OBR / MOS / ROR Fixture Material: Extruded Aluminum / Steel ELECTRICAL Lamp Type: LED (Zhaga Standard) Input Wattage (W): 169.4 Total Output Wattage (W): 135 Dimming: Tri-Mode (Non-Dimming and Phase Dimming (120Vac only) and 0-10V Dimming) Driver Included: Yes Driver Cation: Integrated Driver Class: Class 2 Input Voltage (V): 120 - 277 Constant Current (MA): 600	Diameter (mm): 1100	
Height (in): 63 ³ / ₄ Light Distribution: Adjustable / Direct Weight (kg): 15.5 Weight (los): 34.1 Diffuser: PMMA - Opal / Micro-Prism / Sparkling Secret / Vintage Industrial Fixture Finish: SSR / BKV / CWI / CRY / HAB / LAG / UFT / ITA / RUA / RUR / MIC / FTG / MYG / TWT / LOD / PUS / FRO / FUP / KIA / POP / BLS / SPG / MEY / GOH / GUM / CHC / COM / ABZ / JAG / OBR / MOS / ROR Fixture Material: Extruded Aluminum / Steel ELECTRICAL Lamp Type: LED (Zhaga Standard) Input Wattage (W): 169.4 Total Output Wattage (W): 135 Dimming: Tri-Mode (Non-Dimming and Phase Dimming (120Vac only) and 0-10V Dimming) Driver Included: Yes Driver Class: Class 2 Input Voltage (V): 120 - 277 Constant Current (MA): 600	Diameter (in): 43 $\frac{5}{16}$	
Light Distribution: Adjustable / Direct Weight (kg): 15.5 Weight (lbs): 34.1 Diffuser: PMMA - Opal / Micro-Prism / Sparkling Secret / Vintage Industrial Fixture Finish: SSR / BKV / CWI / CRY / HAB / LAG / UFT / ITA / RUA / RUR / MIC / FTG / MYG / TWT / LOD / PUS / FRO / FUP / KIA / POP / BLS / SPG / MEY / GOH / GUM / CHC / COM / ABZ / JAG / OBR / MOS / ROR Fixture Material: Extruded Aluminum / Steel ELECTRICAL Lamp Type: LED (Zhaga Standard) Input Wattage (W): 169.4 Total Output Wattage (W): 135 Dimming: Tri-Mode (Non-Dimming and Phase Dimming (120Vac only) and 0-10V Dimming) Driver Included: Yes Driver Location: Integrated Driver Ziass: Class 2 Input Voltage (V): 120 - 277 Constant Current (MA): 600	Height (mm): 1620	
Weight (kg): 15.5 Weight (lbs): 34.1 Diffuser: PMMA - Opal / Micro-Prism / Sparkling Secret / Vintage Industrial Fixture Finish: SSR / BKV / CWI / CRY / HAB / LAG / UFT / ITA / RUA / RUR / MIC / FTG / MYG / TWT / LOD / PUS / FRO / FUP / KIA / POP / BLS / SPG / MEY / GOH / GUM / CHC / COM / ABZ / JAG / OBR / MOS / ROR Fixture Material: Extruded Aluminum / Steel ELECTRICAL Lamp Type: LED (Zhaga Standard) Input Wattage (W): 169.4 Total Output Wattage (W): 135 Dimming: Tri-Mode (Non-Dimming and Phase Dimming (120Vac only) and 0-10V Dimming) Driver Included: Yes Driver Location: Integrated Driver Class: Class 2 Input Voltage (V): 120 - 277 Constant Current (MA): 600	Height (in): 63 $\frac{3}{4}$	
Weight (lbs): 34.1 Diffuser: PMMA - Opal / Micro-Prism / Sparkling Secret / Vintage Industrial Fixture Finish: SSR / BKV / CWI / CRY / HAB / LAG / UFT / ITA / RUA / RUR / MIC / FTG / MYG / TWT / LOD / PUS / FRO / FUP / KIA / POP / BLS / SPG / MEY / GOH / GUM / CHC / COM / ABZ / JAG / OBR / MOS / ROR Fixture Material: Extruded Aluminum / Steel ELECTRICAL Lamp Type: LED (Zhaga Standard) Input Wattage (W): 169.4 Total Output Wattage (W): 135 Dimming: Tri-Mode (Non-Dimming and Phase Dimming (120Vac only) and 0-10V Dimming) Driver Included: Yes Driver Location: Integrated Driver Type: Constant Current - Universal Driver Class: Class 2 Input Voltage (V): 120 - 277 Constant Current (MA): 600	Light Distribution: Adjustable / Direct	
Diffuser: PMMA - Opal / Micro-Prism / Sparkling Secret / Vintage Industrial Fixture Finish: SSR / BKV / CWI / CRY / HAB / LAG / UFT / ITA / RUA / RUR / MIC / FTG / MYG / TWT / LOD / PUS / FRO / FUP / KIA / POP / BLS / SPG / MEY / GOH / GUM / CHC / COM / ABZ / JAG / OBR / MOS / ROR Fixture Material: Extruded Aluminum / Steel ELECTRICAL Lamp Type: LED (Zhaga Standard) Input Wattage (W): 169.4 Total Output Wattage (W): 135 Dimming: Tri-Mode (Non-Dimming and Phase Dimming (120Vac only) and 0-10V Dimming) Driver Included: Yes Driver Location: Integrated Driver Type: Constant Current - Universal Driver Class: Class 2 Input Voltage (V): 120 - 277 Constant Current (MA): 600	Weight (kg): 15.5	
Industrial Fixture Finish: SSR / BKV / CWI / CRY / HAB / LAG / UFT / ITA / RUA / RUR / MIC / FTG / MYG / TWT / LOD / PUS / FRO / FUP / KIA / POP / BLS / SPG / MEY / GOH / GUM / CHC / COM / ABZ / JAG / OBR / MOS / ROR Fixture Material: Extruded Aluminum / Steel ELECTRICAL Lamp Type: LED (Zhaga Standard) Input Wattage (W): 169.4 Total Output Wattage (W): 135 Dimming: Tri-Mode (Non-Dimming and Phase Dimming (120Vac only) and 0-10V Dimming) Driver Included: Yes Driver Location: Integrated Driver Type: Constant Current - Universal Driver Class: Class 2 Input Voltage (V): 120 - 277 Constant Current (MA): 600	Weight (lbs): 34.1	
Fixture Finish: SSR / BKV / CWI / CRY / HAB / LAG / UFT / ITA / RUA / RUR / MIC / FTG / MYG / TWT / LOD / PUS / FRO / FUP / KIA / POP / BLS / SPG / MEY / GOH / GUM / CHC / COM / ABZ / JAG / OBR / MOS / ROR Fixture Material: Extruded Aluminum / Steel ELECTRICAL Lamp Type: LED (Zhaga Standard) Input Wattage (W): 169.4 Total Output Wattage (W): 135 Dimming: Tri-Mode (Non-Dimming and Phase Dimming (120Vac only) and 0-10V Dimming) Driver Included: Yes Driver Location: Integrated Driver Zonstant Current - Universal Driver Class: Class 2 Input Voltage (V): 120 - 277 Constant Current (MA): 600	Diffuser: PMMA - Opal / Micro-Prism / Sparkling Secret / Vintage	
MIC / FTG / MYG / TWT / LOD / PUS / FRO / FUP / KIA / POP / BLS / SPG / MEY / GOH / GUM / CHC / COM / ABZ / JAG / OBR / MOS / ROR Fixture Material: Extruded Aluminum / Steel ELECTRICAL Lamp Type: LED (Zhaga Standard) Input Wattage (W): 169.4 Total Output Wattage (W): 135 Dimming: Tri-Mode (Non-Dimming and Phase Dimming (120Vac only) and 0-10V Dimming) Driver Included: Yes Driver Location: Integrated Driver Type: Constant Current - Universal Driver Class: Class 2 Input Voltage (V): 120 - 277 Constant Current (MA): 600		
MEY / GOH / GUM / CHC / COM / ABZ / JAG / OBR / MOS / ROR Fixture Material: Extruded Aluminum / Steel ELECTRICAL Lamp Type: LED (Zhaga Standard) Input Wattage (W): 169.4 Total Output Wattage (W): 135 Dimming: Tri-Mode (Non-Dimming and Phase Dimming (120Vac only) and 0-10V Dimming) Driver Included: Yes Driver Location: Integrated Driver Class: Class 2 Input Voltage (V): 120 - 277 Constant Current (MA): 600		
Fixture Material: Extruded Aluminum / Steel ELECTRICAL Lamp Type: LED (Zhaga Standard) Input Wattage (W): 169.4 Total Output Wattage (W): 135 Dimming: Tri-Mode (Non-Dimming and Phase Dimming (120Vac only) and 0-10V Dimming) Driver Included: Yes Driver Location: Integrated Driver Type: Constant Current - Universal Driver Class: Class 2 Input Voltage (V): 120 - 277 Constant Current (MA): 600		
ELECTRICAL Lamp Type: LED (Zhaga Standard) Input Wattage (W): 169.4 Total Output Wattage (W): 135 Dimming: Tri-Mode (Non-Dimming and Phase Dimming (120Vac only) and 0-10V Dimming) Driver Included: Yes Driver Location: Integrated Driver Type: Constant Current - Universal Driver Class: Class 2 Input Voltage (V): 120 - 277 Constant Current (MA): 600		
Lamp Type: LED (Zhaga Standard) Input Wattage (W): 169.4 Total Output Wattage (W): 135 Dimming: Tri-Mode (Non-Dimming and Phase Dimming (120Vac only) and 0-10V Dimming) Driver Included: Yes Driver Location: Integrated Driver Type: Constant Current - Universal Driver Class: Class 2 Input Voltage (V): 120 - 277 Constant Current (MA): 600		
Input Wattage (W): 169.4 Total Output Wattage (W): 135 Dimming: Tri-Mode (Non-Dimming and Phase Dimming (120Vac only) and 0-10V Dimming) Driver Included: Yes Driver Location: Integrated Driver Type: Constant Current - Universal Driver Class: Class 2 Input Voltage (V): 120 - 277 Constant Current (MA): 600		
Total Output Wattage (W): 135 Dimming: Tri-Mode (Non-Dimming and Phase Dimming (120Vac only) and 0-10V Dimming) Driver Included: Yes Driver Included: Yes Driver Location: Integrated Driver Class: Class 2 Input Voltage (V): 120 - 277 Constant Current (MA): 600		
Dimming: Tri-Mode (Non-Dimming and Phase Dimming (120Vac only) and 0-10V Dimming) Driver Included: Yes Driver Location: Integrated Driver Type: Constant Current - Universal Driver Class: Class 2 Input Voltage (V): 120 - 277 Constant Current (MA): 600		
and 0-10V Dimming) Driver Included: Yes Driver Location: Integrated Driver Type: Constant Current - Universal Driver Class: Class 2 Input Voltage (V): 120 - 277 Constant Current (MA): 600		
Driver Location: Integrated Driver Type: Constant Current - Universal Driver Class: Class 2 Input Voltage (V): 120 - 277 Constant Current (MA): 600		
Driver Type: Constant Current - Universal Driver Class: Class 2 Input Voltage (V): 120 - 277 Constant Current (MA): 600	Driver Included: Yes	
Driver Class: Class 2 Input Voltage (V): 120 - 277 Constant Current (MA): 600	Driver Location: Integrated	
Input Voltage (V): 120 - 277 Constant Current (MA): 600	Driver Type: Constant Current - Universal	
Constant Current (MA): 600	Driver Class: Class 2	
	Input Voltage (V): 120 - 277	
LED	Constant Current (MA): 600	
	LED	

LED

Color	Temperature (°K): 2700 / 3000 / 4000	
Мах Г	elivered Lumen (lm)· 19520 / 19933 / 20340)

Max. Delivereu Lumen (im). 19520	/ 19933 / 20340
CRI: >90 CRI	
Lamp Life (hrs): 50000	

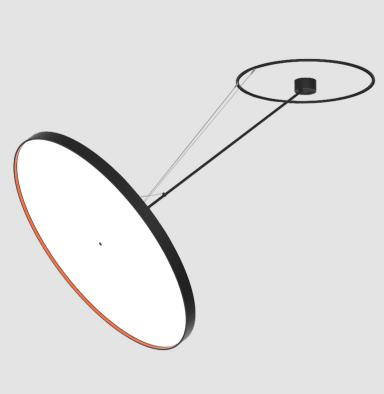
OPTICAL

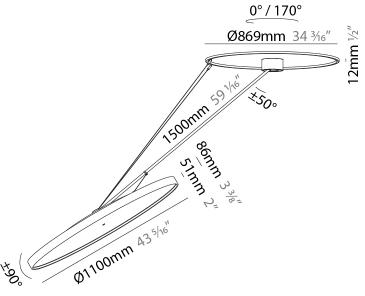
Adjustability: Rotational Canopy 170°; Tilting Canopy $\pm 50^\circ;$ Tilting Head $\pm 90^\circ$

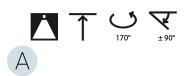
RATINGS AND CERTIFICATIONS

Certified By: Certified for North American Standards IP rating: IP20 PROJECT

ТҮРЕ			
SPECIFIER			
QUANTITY			
DATE			







Zaneen Group Inc. © 2024, T 1800-388-3382, F 416-247-9319, www.zaneen.com

Available for International specifications by adding 'INT' at the end of the existing Model #. For assistance on 'custom' specifications, contact zteam@zaneen.com.

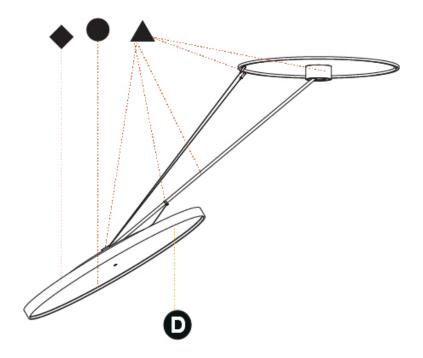
In a constant effort to supply the best product, we reserve the right to change specifications or materials without notice. The most recent specification sheets are found at zaneen.com

SIGN DIVA DANCER KORONA SUSPENSION

A30884-

PROJECT

FROJECT			
TYPE			
SPECIFIER			
QUANTITY			
DATE			



SIGN DIVA DANCER

COLOR FINISH CHART

Fixture Finish

PRO IFCT

PROJECT			
ТҮРЕ			
SPECIFIER			
QUANTITY			
DATE			

Sparkling Silver - 01 (SSR)	Black Velvet - 02 (BKV)	Crystal White - 03 (CWI)	Creamy - 04 (CRY)	Hampton Bay - 05 (HAB)	Lagoon - 06 (LAG)
Urban Forest - 07 (UFT)	In the Army - 08 (ITA)	Rusty Angel - 09 (RUA)	Rusty Rush - 10 (RUR)	Milk and Chocolate - 11 (MIC)	Fade to Gray - 12 (FTG)
Mysterious Gray - 13 (MYG)	Twilight - 14 (TWT)	Lost Dream - 15 (LOD)	Purple Sky - 16 (PUS)	Fresh Oh - 17 (FRO)	Funky P 18 (FUP)
Kissing Aphrodite - 19 (KIA)	Poseidon's Paradise - 20 (POP)	Blue Sky - 21 (BLS)	Spring Green - 22 (SPG)	Mellow Yellow - 23 (MEY)	Golden Heart - 24 (GOH)
Gun Metal - 25 (GUM)	Champagne Cream - 26 (CHC)	Copper Mine - 27 (COM)	Ancient Bronze - 28 (ABZ)	Jazz Gold - 29 (JAG)	Olive Breeze - 30 (OBR)
Moonlight Silver - 31 (MOS)	Rosewood Red - 32 (ROR)				

Digital: Not all screens are calibrated the same, and therefore, colors will appear differently betwee Physical: When texture is involved, there will be variations in color, character and tone within a pro

and between product families.

Gun Metal: No Gun Metal finish is alike. It combines a mixture of transparent and black color particles and success a highly individual effect and no luminaire being identical.



SIGN DIVA DANCER

PROJECT

TYPE

SPECIFIER

QUANTITY DATE

LEGEND

T		-	8 ¥.0		special LED (upon request) PGB_PGBW_tunable
<u> </u>	floor-mounted	¥	pivotable	()	special LED (upon request) RGB, RGBW, tunable, gold+, meat+, art+, fashion+
7	wall and ceiling: recessed and surface mounted	C	rotating	0	warm dim / natural dimming LED
\uparrow	ceiling-mounted and wall-mounted	Œ	illuminate tilted	Ø	rechargeable battery powered
\rightarrow	wall-mounted	T	color of suspension cable	1111 1140	fixture with natural vivid LED (upon request)
¥	omni-directional light distribution	+	length of suspension cable	CRI	color rendering index
À	direct light distribution	\Box	reflector degree selection	€К	color temperature
	direct/indirect light distribution	s s	super spot	LM	lumen (luminous flux)
Y	indirect light distribution	Ĩ	lens		efficacy (lumens per watt)
	asymmetric light distribution	8	lens pack	UGR	Unified Glare Rating (UGR) range from 5-40
Ă	aura light distribution	0	shine ring	310	marine grade (AISI 316 stainless steel)
R	round wall or ceiling cut-out	\odot	integrated shine ring with diffuser	٢	walk on
5	square wall or ceiling cut-out	Ó	free individual colors 01-29	۲	drive on
4	the supplied jig specifies the cutout dimensions	Ċ	individual colors: 00 (free of charge), 01-25 (extra charge)	O SC	Dark Sky Compliance
(+,+ ₩	minimum distance (meters) lamp - object	۲	luminaire part to be colored (F1)	Ġ	Americans with Disabilities Act (less than 4" off the wall located between 27"-84" from floor)
£	recessed depth		luminaire part to be colored (F2)		lamp protected against explosion
\$	ceiling thickness in mm		luminaire part to be colored (F3)		blown glass using traditional methods by master glass blower
1	ceiling thickness selection		luminaire part to be colored (F4)	ۥ	acoustic material
	dimmable DP (phase), DV (0-10V), DD (dali), DS (step-dim)		luminaire part to be colored (F5)		protection class l, protection insulation
<u>لي</u>	included or excluded LED driver/transformer/ control gear		color of 3-circuit adaptor		protection class II, protection insulation
У	separately switchable	\odot	indirect diffuser		ETL Certified to UL and CSA Standards
シリ	sensor	D	direct diffuser	c (UL) us	UL Certified to UL and CSA Standards
0	remote control	\odot	ball-proof (upon request)	SP:	CSA Certified to UL and CSA Standards
2	available upon request	U	accessory	Z	Certified for North American Standards

IP RATING

IP20	protected against ingress of solid bodies greater than 12.5mm (finger)
IP33	protected against ingress of solid bodies greater than 2.5mm protected against sprays of water up to 60 degrees from the vertical (rain)
IP40	protected against ingress of solid bodies greater than 1mm (wire) no protection against the ingress of moisture
IP43	protected against ingress of solid bodies greater than 1mm (wire) protected against sprays of water up to 60 degrees from the vertical (rain)
IP44	protected against ingress of solid bodies greater than 1mm (wire) protected against water splashed from all directions
IP54	protected against limited ingress of dust (wet rooms/covered outdoor areas) protected against water splashed from all directions
IP65	protected against ingress of dust protected against jets of water
IP66	protected against ingress of dust protected against powerful jets of water or heavy seas
IP67	protected against ingress of dust protected against immersion of water between 15cm - 1m for 30 minutes
1968	protected against ingress of dust protected against immersion of water under pressure for long periods

IK RATING

КО1	protected against 0.14 joules impact (equivalent to 0.25kg mass dropped from 56mm above the surface)
IK02	protected against 0.2 joules impact (equivalent to 0.25kg mass dropped from 80mm above the surface)
КОЗ	protected against 0.35 joules impact (equivalent to 0.25kg mass dropped from 140mm above the surface)
IK04	protected against 0.5 joules impact (equivalent to 0.25kg mass dropped from 200mm above the surface)
КО5	protected against 0.7 joules impact (equivalent to 0.25kg mass dropped from 280mm above the surface)
КОб	protected against 1 joules impact (equivalent to 0.25kg mass dropped from 400mm above the surface)
IK07	protected against 2 joules impact (equivalent to 0.5kg mass dropped from 400mm above the surface)
КОВ	protected against 5 joules impact (equivalent to 1.7kg mass dropped from 300mm above the surface)
1609	protected against 10 joules impact (equivalent to 5.0kg mass dropped from 200mm above the surface)
К10	protected against 20 joules impact (equivalent to 5.0kg mass dropped from 400mm above the surface)